# POLLOCK INTERIOR





HAPPY PAINTING! YOUR CUSTOMIZED COLOR REPORT IS READY!



Hello Jackie. Thank you for reaching out for a colour consultation on your additional spaces.

I hope you find the following colour report helpful. Please note the paint brand name (Benjamin Moore) and the corresponding color name and number on the swatches for easy reference.

If you have any questions please do not hesitate to send me an email. Also, when you are finished with your space I would love feedback on the process so I can continue improving it for future clients.



#### **KITCHEN**

For the first option I wanted to give your kitchen walls a bit of color. Benjamin Moore Early Morning Mist is a soft neutral with a slight green/gray undertone. It will compliment the wood tones of the cabinets while still pairing well with the counters and backsplash.

KITCHEN WALLS BENJAMIN MOORE EARLY MORNING MIST 1528



### LIVING ROOM

When painting adjoining spaces, color flow from one room to the other needs to be considered. For the living room I chose Benjamin Moore Alaskan Husky. This light gray will not only compliment the existing furniture in the space but also transition nicely to the kitchen.

LIVING ROOM BENJAMIN MOORE ALASKAN HUSKY 1479



### **KITCHEN**

For the second option, I chose a scheme of warm neutrals. This gives you a lot of room for decorating. I have included some ideas on the following pages.

In the kitchen, Benjamin Moore Classic Gray is a warm grey/beige that will give you an airy look.

KITCHEN WALLS BENJAMIN MOORE CLASSIC GRAY OC-23


#### LIVING ROOM

For the living room, I chose Benjamin Moore Collingwood, a little darker than the kitchen color but along the same tone, to pair with the blue couch, beige chair and rug.


Using a darker shade in the living room will help it feel cozy and the neutral tone will leave you with plenty of room for accessories.

LIVING ROOM BENJAMIN MOORE COLLINGWOOD OC-28










Neutral walls in the kitchen leave your with a lot of room for accessorizing. Hang a collection of cutting boards (you can use your own or look around antique/thrift stores), a collection of decorative plates and other cookware.








To help organize the entry in the basment or by the front door, you can easily set up a bench, hooks for hanging bags, jackets and keys. Add baskets for storage.









## INSPIRATION

With neutral walls, give your space visual interest with a collection of your favorite art and photos. A gallery wall is a great way to fill the space.







# KDC VIRTUAL COLOR CONSULTING







#### **TERMS & CONDITIONS:**

Because lighting can have a huge effect on how we see color I always recommend testing paint colors in your space before making a final decision.

I am not financially responsible for the material and labor of the finishes from my consultations. From the time of purchase, the customer will have 14 days to complete and return the required questionnaire along with at least three photos of your space. Photos need to be taken in daylight between the hours of 9am and 3pm. If the necessary information is not provided in the time frame requested a 50% refund will be provided within 30 days of original purchase.

Each Virtual Color Consultation includes two color scheme choices but if you are not satisfied with either I will allow for ONE revision provided based on your feedback within five business day. Once my Virtual Color Consultation is complete no refunds will be given.

## HAPPY PAINTING